All Biodentine's science with the experience you expect

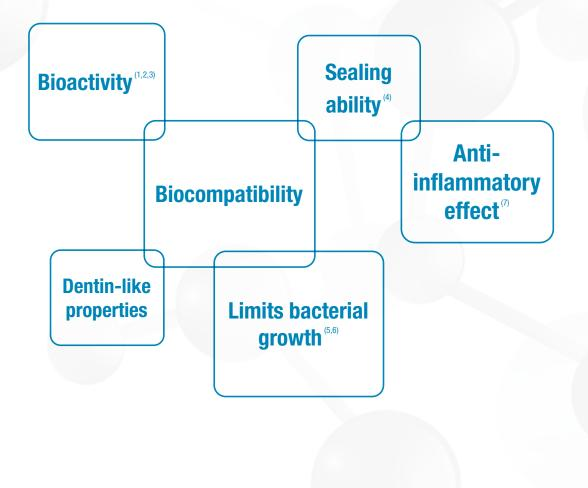


Your NEW dentine restoration system






Biodentine[™] is the **first all-in-one biocompatible and bioactive** crown-root dentine substitute with unique clinical properties.



Biodentine[™] XP: your new dentin restoration system













NEW

BiodentineTM XP Your NEW dentine restoration system



With Biodentine[™] XP, your whole procedure from preparation to dispensing is made **easier***.

All-in-one cartridge: the cartridge already contains both the powder and the liquid.

Direct placement in the tooth thanks to the gun.

Choice of volume: the cartridge is available in 2 formats (XP 200 or XP 500). You choose the quantity needed depending on the procedure and the deepness of the cavity.



A dedicated Biodentine Gun **facilitating** all your procedures.

You can apply directly Biodentine[™] XP in the tooth from the pulp to the top of the cavity, regardless how deep: with Biodentine[™] XP, **the procedure is made easier & faster** as the same material is used as a Bio-Bulk Fill procedure.

The final enamel restoration with composite or inlay/onlay must be made within 6 months.



The Biodentine Mixer ensures an **easy and perfect mix**.

Biodentine has unique bioactivity & biocompatibility properties allowing a Bio Bulk-Fill approach by filling the cavity from the pulp to the top (final enamel restoration within 6 months).

These dentin-like properties of Biodentine[™] XP rely on a very high ratio powder vs. liquid, as such intense agitation is required with the adequate mixer.



Biodentine[™] XP, just 4 steps for a **new & easier** experience.

Just 4 steps to get the product ready to deliver



Activate by pushing the lever



Mix by pushing the button



Prime with 2 hands until product fills the nozzle



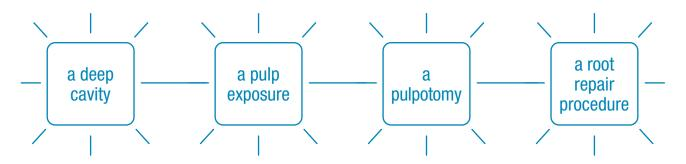
Dispense with 1 hand directly in the tooth

Scan the QR code with your smartphone to see the how to use video

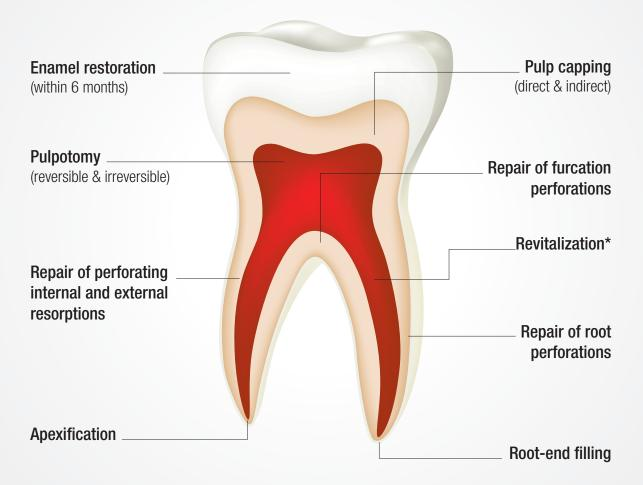


Biodentine[™] XP will provide you an optimal **daily experience**.

Today, 1 patient out of 2[®] of your practice will come for:



The ease of use and multiple indications of Biodentine[™] from the **crown to the root** will help you every day to treat your patients.



*Revitalization procedure by means of revascularization of permanent immature teeth with necrotic pulp



References

Authors	Title	Journal	Year	Ref.
Nowicka A, Wilk G, Lipski M, Kołecki J, Buczkowska-Radlińska J.	Tomographic Evaluation of Reparative Dentin Formation after Direct Pulp Capping with Ca(OH)2, MTA, Biodentine™, and Dentin Bonding System in Human Teeth	Journal of Endodontics	2015	1
Gong V, França R.	Nanoscale chemical surface characterization of four different types of dental pulp-capping materials	Journal of Dentistry	2017	2
Costa F, Sousa Gomes P, Fernandes MH.	Osteogenic and Angiogenic Response to Calcium Silicate-based Endodontic Sealers	Journal of Endodontics	2016	3
Aggarwal V, Singla M, Yadav S, Yadav H, Ragini.	Marginal Adaptation Evaluation of Biodentine [™] and MTA Plus in "Open Sandwich" Class II Restorations	Journal of Esthetic Restorative Dentistry	2015	4
Özyürek T, Demiryürek EÖ.	Comparison of the antimicrobial activity of direct pulp-capping materials: Mineral trioxide aggregate-Angelus and Biodentine™	Journal of Conservative Dentistry	2016	5
Bhavana et al.	Evaluation of antibacterial and antifungal activity of new calcium-based cement (Biodentine) compared to MTA and glass ionomer cement	Journal of Conservative Dentistry	2015	6
Thomas Giraud, Charlotte Jeanneau, Charlotte Rombouts, Hengameh Bakhtiar, Patrick Laurent, Imad About.	Pulp capping material modulate the balance between inflammation and regeneration	Dental Materal	2019	7
AA+	Quanti Research		2017	8



Biodentine XP 200 Box of 10 cartridges



Biodentine XP 500 Box of 10 cartridges



Biodentine Mixer Box 1 mixer







Septodont

58 rue du Pont de Créteil - 94100 Saint-Maur-des-Fossés - France www.biodentinexp.com

Follow us on social media channels:

